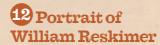


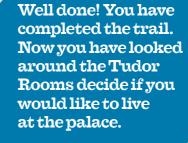


- 1. Work in a small group and always stay with your adult.
- or on the floor with your group if you need a break.
- palace. Walk carefully



Processional







F Now walk through the gallery looking at the paintings as you go.

end of the Processional Route. Walk through the door and turn right to find the Queen's Staircase. You can walk down these stairs to go out.



To help you explore the rooms there are some different types of activities for you to do as you go around. There are symbols to show you what type of activity it is.

Welcome!

Mynameis

of me later.

William Reskimer.

court here at Hampton Court

Palace. You will see a painting

Come with me to look around the Tudor rooms in the palace

Follow the trail to find out as

much as you can about what

Please help me to look after the palace

by only touching objects

When you have looked

like to live in the palace.

around decide if you would

and I will show you some of

the spaces I spend time in.

it is like to live here.

with this symbol.

I am one of the king's servants in King Henry VIII's

I spy: Look for the key objects in the rooms. There will be a photograph of the object to help you find it in the room.

Challenge: Discuss ideas with your adults and each other and solve

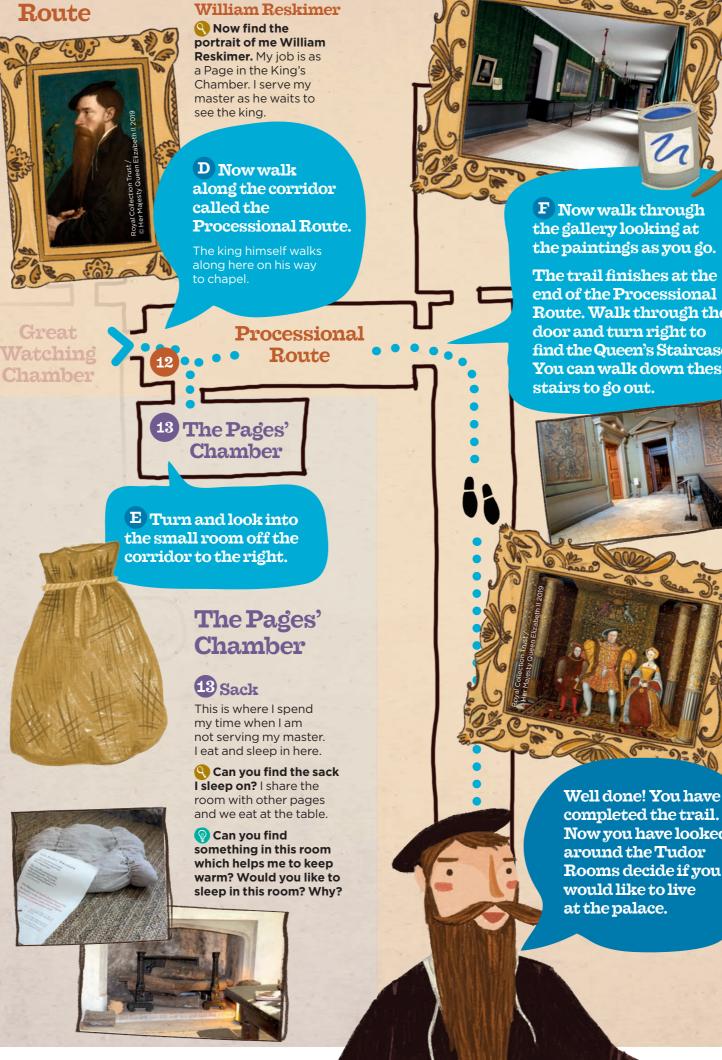
problems.

Have a go: Touch, listen and try out things for yourself.

? What do you think? Make choices and give your personal response to objects and paintings.

Start here!





HRP1582 Schools Maps_KS1_AW.indd 1-4



The Great Hall

1 Top table

Meals are served in here twice a day for 600 of the king's servants. They eat a lot of meat, bread and fish. I don't eat my meals in here. I will show you where I eat later!

What do you think the different objects might be used for? A popular drink in the palace is wine. Can you find something on the table which might contain wine?

Now try sitting down at one of the tables with the wooden benches.

? Would you like to eat in this room?





Find a quiet space and look up at the roof. Henry wanted the roof to be impressive so he asked for it to be painted bright blue!

What shape is the roof? Can you make the shape with your arms? Now make the shape with a partner.



3 The Stone

Nook up at the

with your fingers?

ceiling there.

Stand in the big space

next to the big window,

to the right of Top Table.

What shapes you can

Can you make the shapes

you see on the ceiling?

Ceiling

7 Painting of Elizabeth I's porter

Working in a palace like this can be very hard work!

Horn Room

8 Lion on

the staircase

of the staircase?

Can you spot the

carved lion at the top

U Look at the lion's

claw. Can you make a

claw with your hand?

Horn

Room

Stand in front of the painting of Elizabeth I's porter. He is very tall and strong. His job is to carry things around the palace. This painting shows the actual size of the man.

Stand up very straight and see if you can stand as tall as him!

B Now walk through the door to the right into a room with lots of horns in it.

This room is where the servants bring the food up from the kitchens into the Great Hall and the Great Watching Chamber above.



The Great Hal

Anne Boleyn's





How many

can you find?

Eavesdroppers

the carved wooden faces in the roof. They are called Eavesdroppers. They are there to remind the servants not to say anything bad about the king as people might be listening!

There is a lion on the king's special symbol called his Coat of Arms. Henry likes lions as they are a symbol of strength.

How many lions can you spot around this room? Walk slowly around the room and count them as you go.



Can you find your favourite object in this room? Why do you like it best?



9 Triumphs of Petrarch tapestries

 You have already the palace. Look at the tapestries in this room. They have different animals and beasts on them. Each tapestry

What other animals can you find? Can you make an elephant's trunk with

Chamber

Great

Watching

Chamber

Great Watching

C Turn and walk straight ahead into the Great Watching Chamber.

In this room more important servants wait for a long time to speak to the king. The king walks through the large wooden door in the corner when he walks through this room to chapel. I am only allowed in this room to serve my master.

Find one of the large cushions on the floor and sit down.



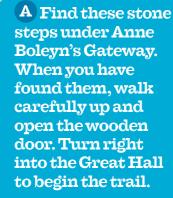
11 The ceiling

Q Look down into the large gold mirror with the gold frame. What can you see?

This room was built for the king's third wife Jane Seymour. Her special badge is of a beautiful bird called a phoenix and a castle. Can you find it on the ceiling?



Now turn over to continue



The Great Hall was built by King Henry VIII to show how rich he is! Henry loves gold and look expensive!

4 Lions

Prind the figure of the gold lion across the top of the door leading to the Great Watching Chamber. There are a lot of lions in this palace!

Why do you think Henry likes to have lots of lions in his palace?



31

found lots of lions around

tells a story.

Look for a large animal with a trunk on one of the tapestries. vour arm?

Look at the coloured stained glass window. Can you find the badge of the Tudor Rose? It is red and white in colour. It is the special badge for the king's family called the Tudors.

? Can you spot it on the ceiling too? What special badge would you choose as a symbol for your family?